Dimension range	PN	Temperature range	Material
G 1	40/100	-20°C to +70 °C -60°C to +280 °C	Stainless steel

## Range of application

Level sensors for level indication in tanks.

#### UBF.32 Level sensor level

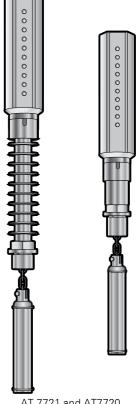
Continuous signal 4-20mA.

## **Quality assurance**

EMC 2004/108/EG, PED, AFS 2016:1

## **Material specification**

1	Body	Plastic
2	Connection and neckline	Stainless steel 1.4541
5	Media-enabled parts	Stainless steel 1.4541



AT 7721 and AT7720

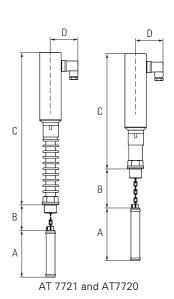
### **Dimension and weight**

	AT7721
Α	*Max measurement range
В	*Chain length (standard 96mm, at PN100 192mm)
С	420
D	75

## **Function and design**

Level sensors for different types of tanks and containers. Level range 150 mm to 4000 mm. Level is determined by calculating the weight of the device in the chain. The unit has some fluidity and, by weight, the level can be calculated. It is therefore important that the type of media, density and temperature is stated when ordering so that the level sensor can be calibrated correctly. The length of the chain must also be stated when ordering. Level sensors are provided with LED indication 10 points and as an option, the level sensor can be ordered with digital display display.

The level sensor is available in two versions AT7720 and AT7721. The AT7720 has a short neck and can handle the temperature range -20°C to + 70°C and pressure class PN40/PN100. The AT7721 has a longer neck with cooling flanges and can handle the temperature range -60°C to + 280°C and pressure class PN40/PN100. The level sensor has an electrical output of 4-20mA, cable connection, IP class 65. The level sensor is powered by 24 VDC.



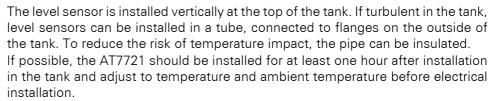
## **Technical information**

Supply voltage	24VDC
Electrical connection	Cable entry
Resolution	0,1%
Output signal	4-20 mA, three-wire
Density area	500 to 1500kg/m <sup>3</sup>
Ambient temperature	0°C to +70°C
Media temperature AT7720	-20°C to +70°C
Media temperature AT7721	-60°C to +280°C
Inaccuracy linearly	max 2%
Protection class	IP65

## **Accessories and options**

As an option, both types of level sensors can be ordered with two-digit display.

### Installation



The level sensors shall not be exposed to static electricity or magnetic fields that may affect the electronics and measurement accuracy. Electrical installation according to schedule.

# Marking

The pressure sensor is labeled with the manufacturer's name, power supply, output and serial number.

### How to order

AT7721-1500	
AT 7721	1500
Fig. no	Measuring range (Max 4000mm)

